

N to N Quarter Wave Lightning Protector 380MHz to 470MHz



Features:

- **♦ Low VSWR**
- Low Insertion Loss
- → 30kA Surge Protection
- → Bi-directional Protection
- Rugged and Weatherproof

RF Specifications

Nominal Impedance 50Ω

Frequency	VSWR	Loss (dB)
(MHz)	typ / max	typ / max
380 - 470	1.05 / 1.15	0.05 / 0.10

★ Return Loss (dB typ/min): 32.3/23.1

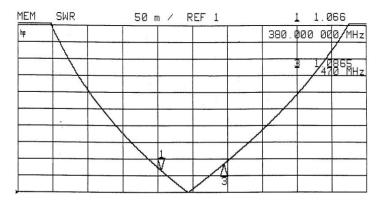
♣ RF Power: 0.8kW_{avg}/4kW_{pk}

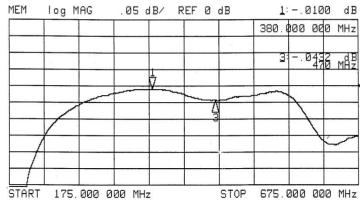
Transient Specifications

(1.2X50μs Voltage / 8X20μs Current waveform)

→ Transient: 30kA 1x / 25kA 10x

Let Through (V_{pk}/μJ): 55V/250μJ
Input: 6kV/3kA Output: into 50Ω



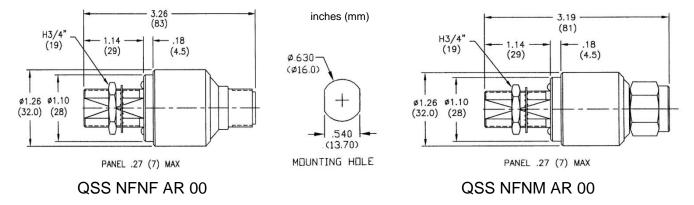


Typical VSWR and Insertion Loss



Mechanical Specifications

- Mounting/Grounding: φ.625 (15.9) bulkhead mount with environmental gasket. Grounding can also be via a bracket (PN: 750-0088-01) or wire lug to the bulkhead connector.
- → Weight: 0.4 pounds typ / 180g typ



Material and Finish

Component	Material	Finish
Outer Parts	Brass	Guardplate™
Center Contact	BeCu	Gold
Insulator	PTFE	-
Gasket	Si Rubber	-

Guardplate[™] is an alloy finish with the PIM and conductivity of Silver and the durability and antitarnish properties of Nickel.

Environmental Specifications

Temperature Range	-40°C to +90°C	
Salt Fog	MIL-STD-202 Method 101D / Condition B (35°C/96 hrs)	
Immersion	MIL-STD-202 Method 104A / Condition A (65°C to 25°C w/NaCl – 2 cycles)	
Moisture Resistance	MIL-STD-202 Method 106E (65°C/98% RH condensing/240 hrs)	
Temperature Shock	MIL-STD-202 Method 107D / Condition B-1 (25 cycles -65°C to +125°C)	
Life (Elevated Temperature)	MIL-STD-202 Method 108A / Condition A (96 hours at 100°C)	
Dust and Waterproof Rating	IEC529 IP68 (dust-tight and waterproof 24 hrs / 1 m)	
Vibration	MIL-STD-202 Method 204D / Condition D (10Hz-2kHz 0.06"DA/20g)	
Mechanical Shock	MIL-STD-202 Method 213 / Condition A (50g/11ms ~24")	

Part Number

