

TNC to TNC Quarter Wave Lightning Protector 3.0 to 3.6 GHz



Features:

- + Low VSWR
- Low Insertion Loss
- High Transient Capability
- → Bi-directional Protection
- Rugged and Weatherproof

RF Specifications

Nominal Impedance 50Ω

Frequency	VSWR	Loss (dB)
(GHz)	typ / max	typ / max
3.0 - 3.6	1.05 / 1.10	.05 / .10

★ Return Loss (dB typ /min): 32.5/26.5

♣ RF Power: 0.1 kW_{avg} / 1.0 kW_{pk}

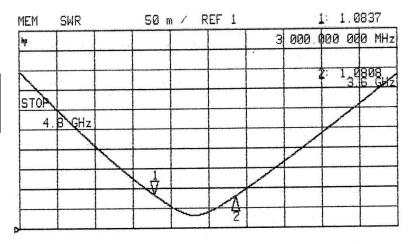
Transient Specifications

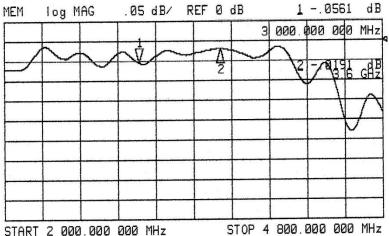
(1.2X50μs Voltage / 8X20μs Current waveform)

→ Maximum Transient: 45 kA_{pk}

→ Multiple Strike: 30 kA_{pk} (10 times)

+ Let Through (V_{peak}/μJ): 7V / 4μJ Input: 6kV/3kA Output: into 50Ω



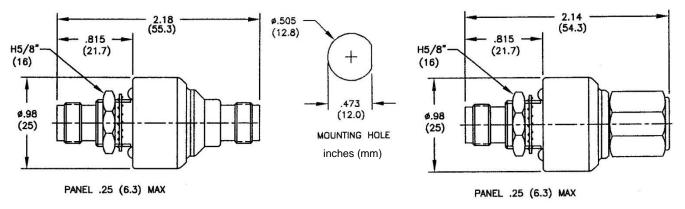


Typical VSWR and Insertion Loss



Mechanical Specifications

- + Mounting/Grounding: φ.500 (12.7) bulkhead mount with environmental gasket. Grounding can also be via a bracket or wire lug to the bulkhead connector.
- → Weight: 0.15 pounds typ / 70 g typ



Environmental Specifications

•	
Temperature Range	-40°C to +90°C
Salt Fog	MIL-STD-202 Method 101D / Condition B (35°C/96 hrs)
Immersion	MIL-STD-202 Method 104A / Condition A (65°C to 25°C w/NaCl – 2 cycles)
Moisture Resistance	MIL-STD-202 Method 106E (65 °C/98% RH condensing/240 hrs)
Temperature Shock	MIL-STD-202 Method 107D / Condition B-1 (25 cycles -65°C to +125°C)
Life (Elevated Temperature)	MIL-STD-202 Method 108A / Condition A (96 hours at 100°C)
Dust and Waterproof Rating	IEC529 IP68 (dust-tight and water proof 24 hrs / 1 m)
Vibration	MIL-STD-202 Method 204D / Condition D (10Hz-2kHz 0.06"DA/20g)
Mechanical Shock	MIL-STD-202 Method 213 / Condition A (50g/11ms ~24")

Material and Finish

Component	Material	Finish
Outer Parts	Brass	Guardplate™
Center Contact	BeCu	Gold
Insulator	PTFE	-
Gasket	Si Rubber	-

Guardplate[™] is an alloy finish with the PIM and conductivity of Silver and the durability and antitarnish properties of Nickel.

Part Number

